Vertex Slab New













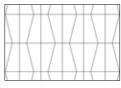
	Dimension	s mm	Dimensions in.		
	60 x 200 ar	nd 302 x 610	2 3/8 x 7 7/8 and 11 7/8 x 24		
Weight/unit	39 kg		85 lb		
Area/unit	0.153 m ²		1.65 ft ²		
Area/layer	1.22 m ²		13.17 ft ²		
Area/cube	12.2 m ²	10 Rows	131.7 ft ²		
Qty/cube	80 units		80 units		
Weight/cube	1725 kg		3803 lb		

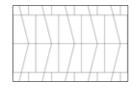
Code	Colour	Typical Row	Typical Row			
	Prestige					
127001178	Range Amber Beige					
127001179	Range Scandina Grey	_ A				

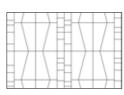
Sold in full cubes only Production location Montreal

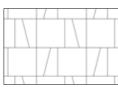
В
В
А
A

Laying Patterns









Stack Bond

Arrows

Lines of Capio Paver

Rows with Melville 24 x 24 Slab

* Techniseal* 1 bag of sand covers approx. 181 ft²

TECHNICAL INFORMATION

Product	Standard	Flexural Strength	Compressive Strength	De-icing salts freeze-thaw durability	Density	Absorption	Dimension Tolerance*
Vertex Slab	CSA A231.1	±4.5 MPa	N/A	225 g/m² after 28 cycles 500 g/m² after 49 cycles	N/A	N/A	Length: -1.0 to +2.0 mm Width: -1.0 to +2.0 mm Height: ±3.0 mm

 $^{^\}star$ Concave or convex warpage in one dimension: up to and including 450 mm: 2.0 mm / over 450 mm: 3.00 mm

Joint sand compaction: Cover vibrating plate with a removable rubber tread (neoprene or polypropylene). Cover snow removal tools with Teflon or neoprene protectors to minimize the risk of damage from scratches. Laying patterns are for design purposes only. Permacon shall not be responsible for excess or shortage of material.

