Mirage

Porcelain Tiles Mirage: Quarziti 2.0









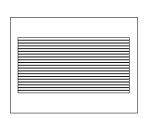






	Dimensions mm	Dimensions in.
	20 x 600 x 1200	3/4 x 23 5/8 x 47 1/4
Weight/unit	33 kg	74 lb
Area/unit	0.72 m ²	7.75 ft ²
Area/cube	25.20 m ²	271.25 ft ²
Qty/cube	35 boxes	35 boxes
Weight/cube	1207 kg	2656 lb

Code	Colour
	Standard
43750638	Glacier
43750338	Waterfall
43750337	Mantle
Sold by box of one unit Production location Montreal	




Typical Row

Grand Carré 600 x 600



	Dimensions mm	Dimensions in.
	20 x 600 x 600	3/4 x 23 5/8 x 23 5/8
Weight/unit	17 kg	37 lb
Area/unit	0.36 m ²	3.88 ft ²
Area/cube	21.60 m ²	232.50 ft ²
Qty/cube	30 boxes	30 boxes
Weight/cube	1034 kg	2280 lb

Code	Colour
	Standard
43750931	Glacier
43750462	Waterfall
43750460	Mantle
•	of two units location Montreal

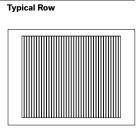


Couronnement de piscine 330 x 600

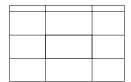


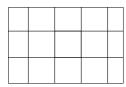
	Dimensions mm	Dimensions in.
	20 x 330 x 600	3/4 x 13 x 23 5/8
Weight/unit	9 kg	20 lb
Area/unit	0.20 m ²	2.13 ft ²
Area/cube	23.75 m ²	255.75 ft ²
Qty/cube	40 boxes	40 boxes
Weight/cube	1080 kg	2400 lb

Code	Colour	
	Standard	
43755036	Glacier	
43755063	Waterfall	
43755034	Mantle	
•	of three units location Montreal	



Laying Patterns





Checkerboard 600 x 1200

Checkerboard 600 x 600

Mirage Porcelain Tiles are designated exclusively for pedestrian applications. Cover snow removal tools with Teflon or neoprene protectors to minimize the risk of damage from scratches. Laying patterns are for design purposes only. Permacon shall not be responsible for excess or shortage of material. Mirage Porcelain Tiles are not designed for installation on pedestals. Additional details: See our landscaping installation guide on our website