Melville® Classic 60 Paver







Ř

Pedestrian - Designed to withstand pedestrian traffic

Vehicular - Designed to withstand car traffic

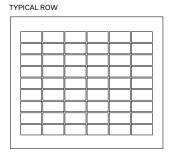
Techniseal 1 bag of sand covers approx. 65 ft²

Melville® Classic 60 Paver

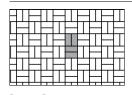


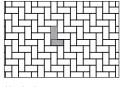
	DIMENSIONS (MM)	DIMENSIONS (IN)	
	60 x 100 x 200	2 3/8 x 3 15/16 x 7 7/8	
Weight/unit	2.8 kg	6 lb	
Unit/surface	50.00 unit/m ²	4.57 unit/ft²	
Area/layer	1.10 m ²	11.82 ft²	
Area/cube	11.00 m ² 10 Rows	s 118.20 ft ²	
Qty/cube	540 units 540 units		
Length/row Soldier	5.50 lin. m	18.05 lin. ft	
Length/cube Soldier	55.00 lin. m	180.50 lin. ft	
Weight/cube	1549 kg	3420 lb	

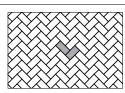
CODE	COLOUR				
10509003	Grey				
Sold by layer Can be double stacked Production location Montréal					

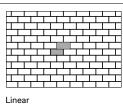


LAYING PATTERNS









Parquet Pattern

Herringbone

Herringbone 45°

TECHNICAL INFORMATION

Product	Standard	Flexural Strength	Compressive Strength	De-icing salts freeze-thaw durability	Density	Absorption	Dimension Tolerance*
Melville Classic 60 Paver	CSA A231.2	N/A	μ 50 MPa ≥ 45 MPa	225 g/m² after 28 cycles 500 g/m² after 49 cycles	N/A	N/A	Length: -1.0 to +2.0 mm Width: -1.0 to +2.0 mm Height: ±3.0 mm