Brooklyn Paver














	Dimensions mm	Dimensions in.	
	60 x 230 x 76	2 3/8 x 9 x 3	
Weight/unit	2.3 kg	5.1 lb	
Unit/area	0.02 m ²	0.188 ft ²	
Area/layer	0.96 m ²	10.3 ft ²	
Area/cube	9.58 m ² 10 Rows	103.13 ft ²	
Qty/cube	550 units	550 units	
Weight/cube	1272 kg	2805 lb	


Code	Colour	
	TrueColor	
10151722	Midnight	
10150880	0150880 Rosewood	
Sold in full o	cubes location Milton	


		\vdash
		\vdash
		\vdash

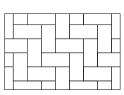
Typical Row

Laying Pattern









Checkerboard

Running Bond

Offset 1/3

Herringbone

○ Techniseal 1 bag of sand covers approx. 70 ft²

TECHNICAL INFORMATION

Product	Standard	Flexural Strength	Compressive Strength	De-icing salts freeze-thaw durability	Density	Absorption	Dimension Tolerance*
Brooklyn Paver	CSA A231.2	N/A	μ 50 MPa ≥ 45 MPa	225 g/m² after 28 cycles 500 g/m² after 49 cycles	N/A	N/A	Length: -1.0 to +2.0 mm Width: -1.0 to +2.0 mm Height: ±3.0 mm

Joint sand compaction: Cover vibrating plate with a removable rubber tread (neoprene or polypropylene).

Cover snow removal tools with Teflon or neoprene protectors to minimize the risk of damage from scratches. Laying patterns are for design purposes only. Permacon shall not be responsible for excess or shortage of material.

